Boyd Group Income Fund

Q1 2018 Fact Sheet



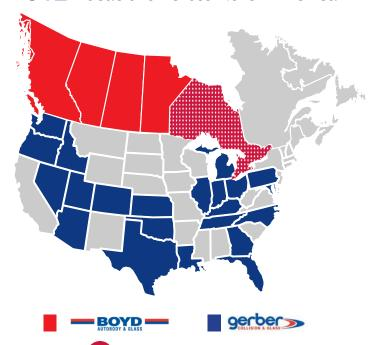
PROFILE

Boyd Group Income Fund is an unincorporated, open-ended mutual fund trust created for the purposes of acquiring and holding certain investments, including a majority interest in The Boyd Group Inc. and its subsidiaries.

The Boyd Group Inc., directly and through subsidiaries, is one of the largest operators of non-franchised collision repair centers in North America in terms of number of locations and sales. The Company operates locations in five Canadian provinces under the trade names Boyd Autobody & Glass and Assured Automotive, as well as in 22 U.S. states under the trade name Gerber Collision & Glass. The Company uses newly acquired brand names during a transition period until acquired locations have been rebranded. The Company is also a major retail auto glass operator in the U.S. with locations across 31 U.S. states under the trade names Gerber Collision & Glass, Glass America, Auto Glass Service, Auto Glass Authority and Autoglassonly.com. The Company also operates a third party administrator, Gerber National Claims Services ("GNCS") that offers glass, emergency roadside and first notice of loss services. GNCS has approximately 5,500 affiliated glass provider locations and 4,600 affiliated emergency roadside services providers throughout the U.S.

COLLISION LOCATIONS

512 Locations Across North America



British Columbia 13 ⇒ Saskatchewan 2 **Total Locations** 45 ASSURED AUTOMOTIVE (CANADA) Ontario 74 **Total Locations** GERBER COLLISION & GLASS (U.S.) ⇒ Florida 60 → Illinois 54 Michigan 47 North Carolina 30 Ohio 26 ⇒ Washington 26 →Indiana 25 ⇒Georgia 23 Arizona 20 ⇒ Colorado 19 Louisiana 10 10 → Maryland Oregon 9 9 → Tennessee Oklahoma 5 Pennsylvania 5

BOYD AUTOBODY & GLASS (CANADA)

16

14

5

4

3

1

393

⇒ Alberta

⇒Utah

→ Nevada

→Texas

⇒Idaho ⇒Kansas ⇒Kentucky

Total Locations

Manitoha

MARKET FACTS

TSX Symbol: BYD.UN
Close Price (May 15, 2018): \$109.61

52-week Range: \$87.16-\$111.99

Units and Shares Outstanding: 19.9M

Market Capitalization: \$2,181M

Annualized Distribution: (per unit) \$0.528

Current Yield: 0.5%

Payout Ratio (ttm): 9.1%

MANAGEMENT

Brock Bulbuck CEO

Pat Pathipati

Executive Vice President & CFO

Tim O'Day President & COO

TRUSTEES

Allan Davis (Chairman)
Dave Brown
Brock Bulbuck
Gene Dunn
Rob Gross
Violet A.M. Konkle
Tim O'Day
Sally Savoia

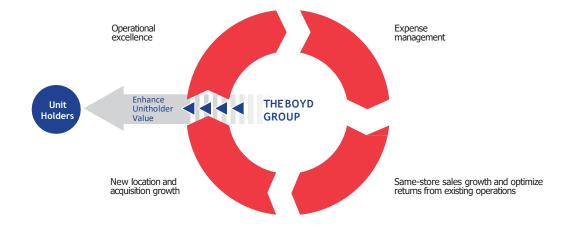
CONTACT INFORMATION

Corporate Headquarters The Boyd Group Inc. 3570 Portage Avenue Winnipeg, Manitoba R3K 0Z8

Tel: 204·895·1244 Fax: 204·895·1283

info@boydgroup.com www.boydgroup.com

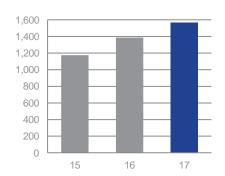
BUSINESS STRATEGY



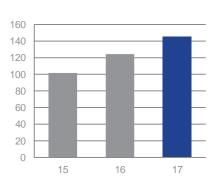


FINANCIAL SUMMARY

SALES (millions)



ADJUSTED EBITDA* (millions)



Three months ended

(in C\$ millions, except per unit and % amounts)	March 31, 2018	March 31, 2017
Sales	\$453.3	\$378.9
Gross Profit	\$204.5	\$173.1
Adjusted EBITDA*	\$42.1	\$32.8
Adjusted EBITDA Margin*	9.3%	8.7%
Adjusted Net Earnings*	\$20.9	\$13.9
Adjusted Net Earnings* per unit	\$1.062	\$0.771
Adjusted Distributable Cash*	\$29.9	\$15.4
Adjusted Distributable Cash* per average unit and Class A common share	\$1.504	\$0.843
Payout Ratio	8.8%	15.3%
Payout Ratio (TTM¹)	9.1%	10.6%

^{*} Adjusted EBITDA, Adjusted Net Earnings and Adjusted Distributable Cash are not calculations defined under IFRS. See the Fund's 2018 First Quarter MD&A for more information.

INVESTOR RELATIONS

Brock Bulbuck CEO

Boyd Group Income Fund 204·895·1244

brock.bulbuck@boydgroup.com

Pat Pathipati

Executive Vice President & CFO Boyd Group Income Fund 204·895·1244 pat.pathipati@boydgroup.com

Craig MacPhail

Investor Relations NATIONAL Equicom 416-586-1938

cmacphail@national.ca

ANALYST COVERAGE

Chris Murray

AltaCorp Capital

Jonathan Lamers BMO Capital Markets

Mark Petrie

CIBC World Markets

Maggie MacDougall Cormark Securities

Ben Jekic

GMP Securities

Bret Jordan

Elizabeth Johnston

Laurentian Bank Securities

Michael Glen

Macquarie Securities

Leon Aghazarian

National Bank Financial

Steve Hansen

Raymond James Steve Arthur

RBC Dominion Securities

Scotia Capital

Daryl Young TD Securities

SUMMARY

STABILITY



- √ Strong balance sheet
- ✓ Insurer preference for MSOs
- √ Recession resilient



GROWTH



- √ US\$38.0 billion fragmented industry
- √ High ROIC growth strategy
- ✓ Market leader/consolidator in North America

Strong focus on enhancing our unitholders' value

UNITHOLDER VALUE



- Cash distributions/ conservative payout ratio
- 5-year total unitholder return of 553.50%

¹ Trailing twelve months